Wraparound in California:

The Title IV-E Child Welfare Waiver Demonstration Project Evaluation

Charlie Ferguson, Ph.D.

Manager of Evaluation and Research California Institute on Human Services Sonoma State University

> 19th Annual Research Conference February 24, 2006 Tampa, FL

Acknowledgements

Children and families who participated in the Waiver Demonstration Project Evaluation.

Children's Bureau, US Department of Health and Human Services

California Department of Social Services

Alameda County, Los Angeles County, and Sacramento County Departments of Children and Family Services

Center for Social Services Research, University of California at Berkeley

The Issues To Be Addressed By Wraparound in California

- 1. Population of maltreated children with emotional/behavioral difficulties:
 - a. Dissatisfaction with group care and its effectiveness for a certain population of maltreated children
 - b. Group care living environment is too restrictive for some children
- 2. Cost of high-level group care

Wraparound in California

Wraparound is a two-pronged approach (planning process and service allocation) to accomplishing a change/management of behavior to allow children to live in the most family-like setting possible

Specific interventions borne out of the planning process are designed to alleviate stressors that may factor in triggering the child's problematic behavior, or limit the family's capacity to manage the behavior.

Practice Model:

Professional team approach

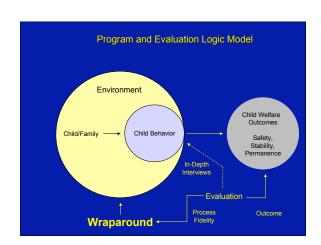
Working as a team with key people identified by the child/family


An Analysis of Wraparound

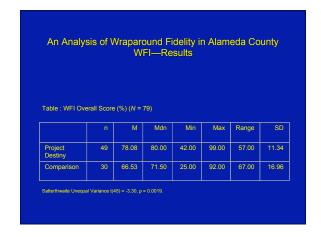
The Goal of Wraparound in California


To change or manage a child's behavior in order to improve foster care placement outcomes; specifically,


- Target Population One: to allow a child to move from a more-restrictive placement setting to a less-restrictive placement setting.
- Target Population Two: to stabilize a current foster care placement, thereby preventing a placement into a more restrictive type of out-of-home placement, while keeping the child sefe.





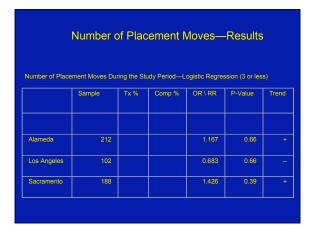






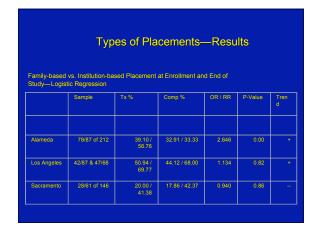
Child Well-Being in Alameda County—Results The children receiving Wraparound in Alameda County improved over a period of 12 – 18 months, in relation to the comparison Variable (Instrument) Respondent (Result) Health Status: Caregiver (+trend) Youth (p < .05) Caregiver (p < .05) Emotional Well-Being (SSP): Emotional Adjustment (SSP): Caregiver (p < .05) Youth (p < .05) Emotional/Behavioral (Ohio Scales): Youth (p < .05) Emotional/Behavioral Strengths (BERS): Caregiver (+trend)
School Trouble Avoidance (SSP): Youth (+trend) Caregiver (p < .05) Satisfaction (CSQ-18): (all other comparisons neutral)

Substantiated Maltreatment—Results								
At Least One Substantiated Maltreatment During the Study Period								
	Sample	Tx %	Comp %	OR \ RR	P-Value	Trend		
Alameda	17 of 212	7.52	8.86		0.73	+		
Los Angeles	15 of 102	18.46	8.11		0.16	_		
Sacramento	16 of 188	9.40	7.04		0.57	-		

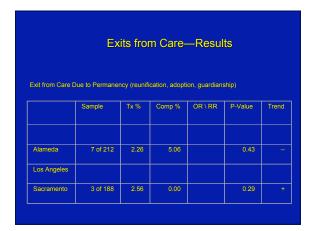


	of Placen					
RCL 12-14 Place Care During the	ement: Non-prop Study Period	ortional Ha	azards Model	of Stepping D	own to Less I	Restrictive
	Sample	Tx %	Comp %	OR \ RR	P-Value	Trend
Alameda	30 of 42	75.00	64.29	1.596	0.53	+
Los Angeles	12 of 17	66.67	75.00	0.542	0.38	_
Sacramento	41 of 76	54.17	53.57	0.812	0.67	_

	12-14 Placement		ortional Haza	rds Model of S		
			ortional Haza	rde Model of 9		
Restrictive Care	During the Stud	y Period		ras iviouel of t	Stepping Up to	More
	Sample	Tx %	Comp %	OR \ RR	P-Value	Tren
Alameda	46 of 169	26.67	28.13	1.445	0.46	
	10 of 70	13.64	15.38	0.740	0.74	
Los Angeles						
Los Angeles						



	Exits from Care—Results							
Exit from Care I	Exit from Care Due to Incarceration							
	Sample	Tx %	Comp %	OR \ RR	P-Value	Tren		
Alameda	7 of 212	3.76	2.53		0.71			
Los Angeles	2 of 102	1.54	2.70		1.00			
Sacramento	4 of 188	0.00	5.63		0.02			





Possible explanations for the neutral findings: 1. The various programs may have been evaluated prior to program maturity—implementation, enrollment, data issues. 2. The range of child characteristics and target populations, given the sample sizes, may have reduced the ability to measure Wraparound's impact. 3. The possibility exists that the comparison group received services similar in nature to Wraparound, reducing the potential differences in outcomes. 4. The distal nature of the outcomes; child behavior outcomes vs. child welfare outcomes. A possible missing programmatic element that more adequately addresses family functioning and stability.

